





MBR0520L SURFACE MOUNT SCHOTTKY BARRIER DIODE



Features

- Low Turn-on Voltage
- Fast Switching
- PN Junction Guard Ring Transient and ESD Protection
- Designed for Surface Mount Application
- Plastic Material —UL Recognition Flammability Classification 94V-O
- Green Products in Compliance with the ROHS Directive
- This is a Pb Free Device
- . All SMC parts are traceable to the wafer lot
- Additional testing can be offered upon request

Schematic & Pin Configuration



Mechanical Characteristics

Case: SOD-123. Molded Plastic

Terminals: Plated Leads Solderable per MIL-STD-

202, Method 208

Polarity: Cathode Band

Weight: 0.01 grams(approx)

Maximum Ratings@T_A=25°C unless otherwise specified

Characteristic	Symbol	MBR0520L	Units
Peak Repetitive Peak Reverse Voltage Working Peak Reverse Voltage DC Blocking Voltage	V _{RRM} V _{RWM} V _R	20	V
RMS Reverse Voltage	$V_{R(RMS)}$	14	V
Average Rectified Output Current @T _L =75°C	lo	0.5	Α
Non-Repetitive Peak Forward Surge Current 8.3ms Single half sine-wave superimposed on rated load (JEDEC Method)	I _{FSM}	5.5	А
Power Dissipation	P _d	410	mW
Typical Thermal Resistance Junction to Ambient	R _{θJA}	244	°C/W
Junction and Storage Temperature Range	T _{STG}	-65 to +150	°C





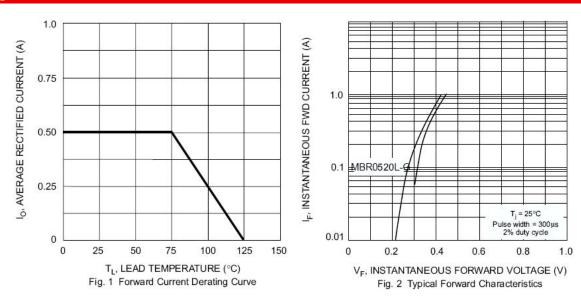


Electrical Characteristics@TA=25°C unless otherwise specified

Characteristic	Symbol	Test Condition	Min	Тур	Max	Units
Forward Voltage*	VF	@I _F =0.1A @I _F =0.5A	-	-	0.3 0.385	V
Reverse Leakage Current*		V _R =50% V _R =100% DC Blocking Voltage	-	-	75 250	μA
Diode capacitance	Ст	V _R =0V,f=1.0MHz	-	-	170	pF

^{*} Pulse width < 300 μ s, duty cycle < 2%

Ratings and Characteristics Curves



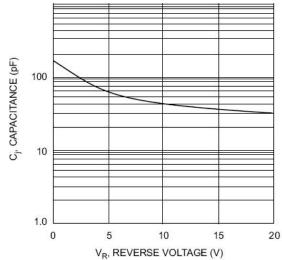


Fig. 3 Typ. Junction Capacitance vs Reverse Voltage

- China Germany Korea Singapore United States
 - http://www.smc-diodes.com sales@ smc-diodes.com •





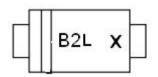


Ordering Information

Device	Package	Shipping
MBR0520L	SOD-123 (Pb-Free)	3000pcs / reel

For information on tape and reel specifications, including part orientation and tape sizes, please refer to our tape and reel packaging specification.

Marking Diagram



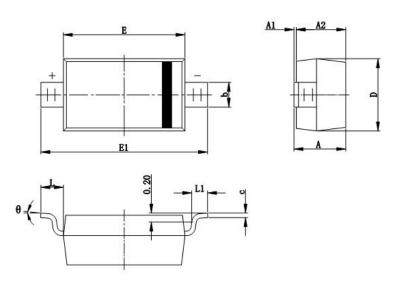
Where X is Date Code

B2L = Marking code

Cautions: Molding resin

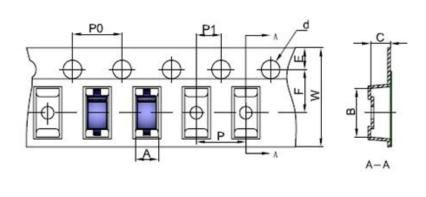
Epoxy resin UL:94V-0

Mechanical Dimensions SOD-123



OVMDOL	Millimeters		Inches		
SYMBOL	MIN.	MAX.	MIN.	MAX.	
А	1.050	1.250	0.041	0.049	
A1	0.000	0.100	0.000	0.004	
A2	1.050	1.150	0.041	0.045	
b	0.450	0.650	0.018	0.026	
С	0.080	0.150	0.003	0.006	
D	1.500	1.700	0.059	0.067	
Е	2.600	2.800	0.102	0.110	
E1	3.550	3.850	0.140	0.152	
L	0.500 REF.		0.020 REF.		
L1	0.250	0.450	0.010	0.018	
θ	0°	8°	0°	8°	

Carrier Tape Specification SOD-123



SYMBOL	Millimeters		
STWBUL	Min.	Max.	
Α	1.80	1.90	
В	3.89	3.99	
С	1.52	1.62	
d	1.45	1.65	
Е	1.65	1.85	
F	3.40	3.60	
Р	3.90	4.10	
P0	3.90	4.10	
P1	1.90	2.10	
W	7.90	8.30	

- China Germany Korea Singapore United States •
- http://www.smc-diodes.com sales@ smc-diodes.com •







DISCLAIMER:

- 1- The information given herein, including the specifications and dimensions, is subject to change without prior notice to improve product characteristics. Before ordering, purchasers are advised to contact the SMC Diode Solutions sales department for the latest version of the datasheet(s).
- 2- In cases where extremely high reliability is required (such as use in nuclear power control, aerospace and aviation, traffic equipment, medical equipment, and safety equipment), safety should be ensured by using semiconductor devices that feature assured safety or by means of users' fail-safe precautions or other arrangement.
- 3- In no event shall SMC Diode Solutions be liable for any damages that may result from an accident or any other cause during operation of the user's units according to the datasheet(s). SMC Diode Solution assumes no responsibility for any intellectual property claims or any other problems that may result from applications of information, products or circuits described in the datasheets.
- 4- In no event shall SMC Diode Solutions be liable for any failure in a semiconductor device or any secondary damage resulting from use at a value exceeding the absolute maximum rating.
- 5- No license is granted by the datasheet(s) under any patents or other rights of any third party or SMC Diode Solutions.
- 6- The datasheet(s) may not be reproduced or duplicated, in any form, in whole or part, without the expressed written permission of SMC Diode Solutions.
- 7- The products (technologies) described in the datasheet(s) are not to be provided to any party whose purpose in their application will hinder maintenance of international peace and safety nor are they to be applied to that purpose by their direct purchasers or any third party. When exporting these products (technologies), the necessary procedures are to be taken in accordance with related laws and regulations..